

New Hampshire's State Budget and Funding for Public Services

Presented by Phil Sletten, Senior Policy Analyst
New Hampshire Fiscal Policy Institute

Kent Street Coalition August 25, 2020

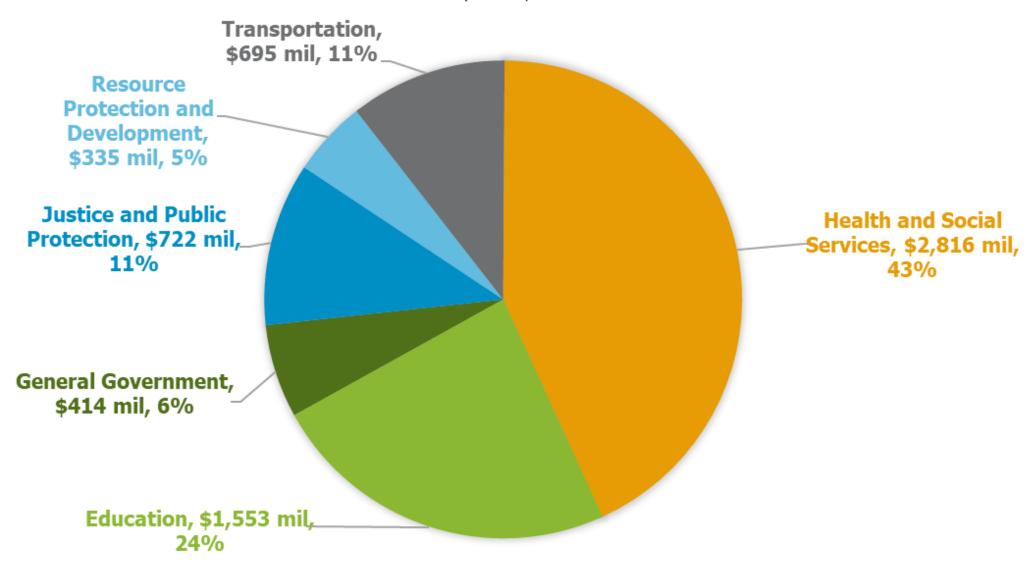
Basics of the State Budget

- Two-year or biennial operating budget
 - Funds most State operations for two State fiscal years (SFY)
 - Current State Budget provides funding for SFYs 2020-2021 (July 1, 2019 to June 30, 2021), approximately \$13 billion in appropriations
- Comprised of two separate pieces of legislation
 - Operating Budget Bill, typically House Bill 1 or "HB 1": the line-item appropriations, amount of money in each component of State programs
 - Trailer Bill, typically House Bill 2 or "HB 2": the companion omnibus bill with policy changes and separate appropriations
- Not all State expenditures in the State Budget
 - Capital Budget, covers six years with changes every two years
 - Ten Year Transportation Improvement Plan, altered every two years
 - Separately authorized expenditures, such as expanded Medicaid

The State Budget by Category

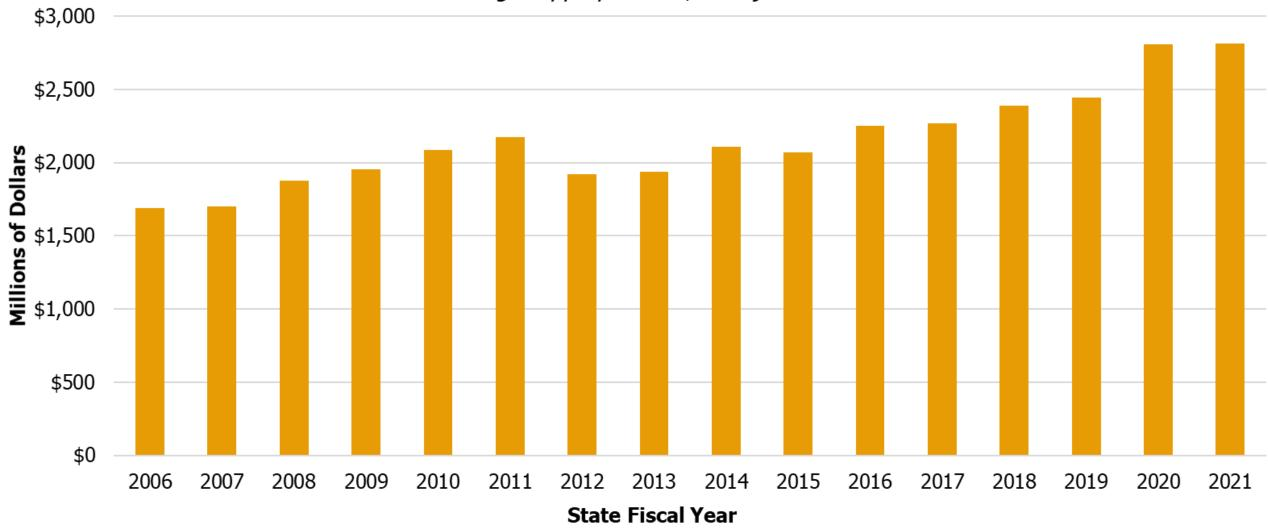
New Hampshire, State Fiscal Year 2021

Source: Chapter 345, Laws of 2019



Health and Social Services State Budget Funding Over Time

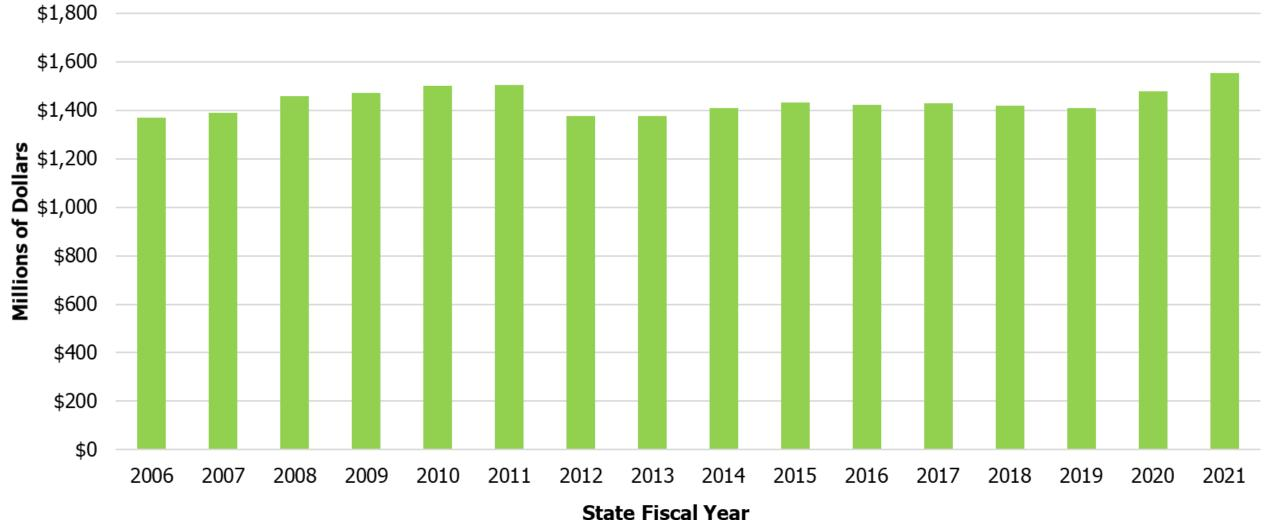
State Budget Appropriations, Unadjusted for Inflation



Sources: New Hampshire State Operating Budgets, Primary Budgets as Enacted (HB 1, Section 1; HB 144 for 2017 Session; HB 3 for 2019 Session)

Education State Budget Funding Over Time

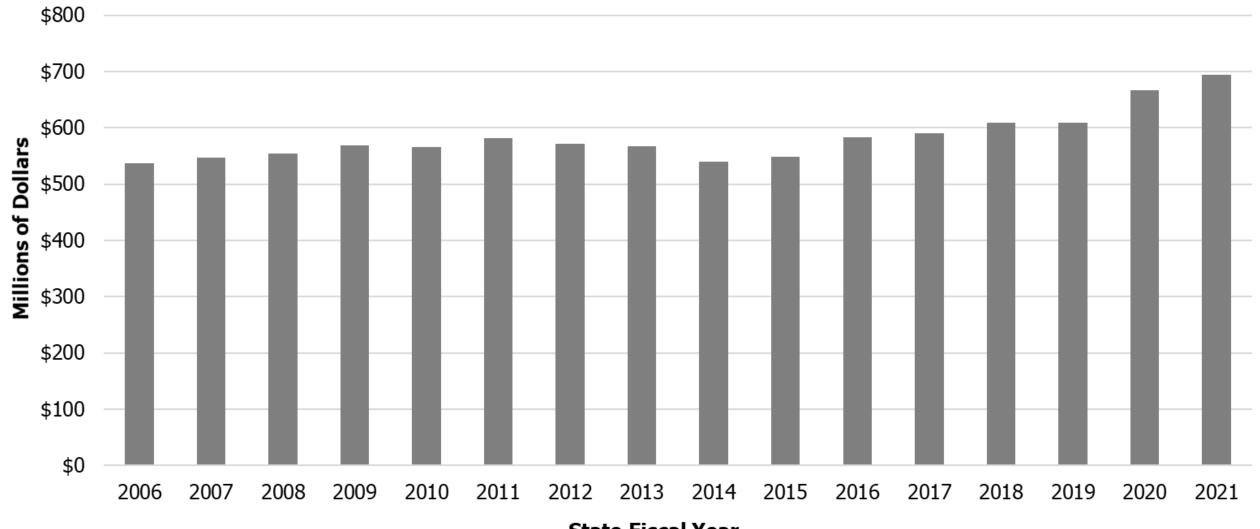
State Budget Appropriations, Unadjusted for Inflation



Sources: New Hampshire State Operating Budgets, Primary Budgets as Enacted (HB 1, Section 1; HB 144 for 2017 Session; HB 3 for 2019 Session)

Transportation State Budget Funding Over Time

State Budget Appropriations, Unadjusted for Inflation



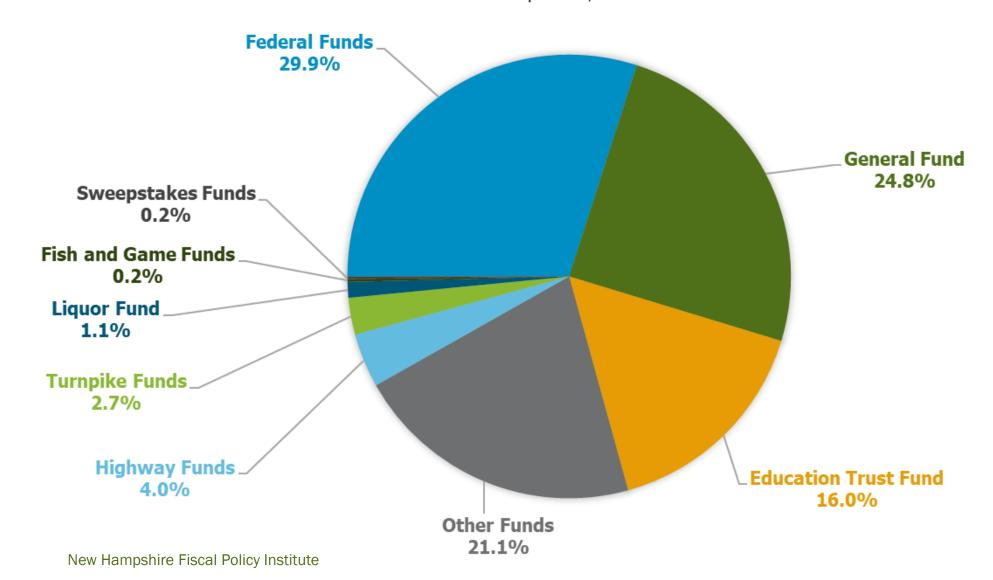
State Fiscal Year

Sources: New Hampshire State Operating Budgets, Primary Budgets as Enacted (HB 1, Section 1; HB 144 for 2017 Session; HB 3 for 2019 Session)

State Budget Funds

New Hampshire, SFY 2021

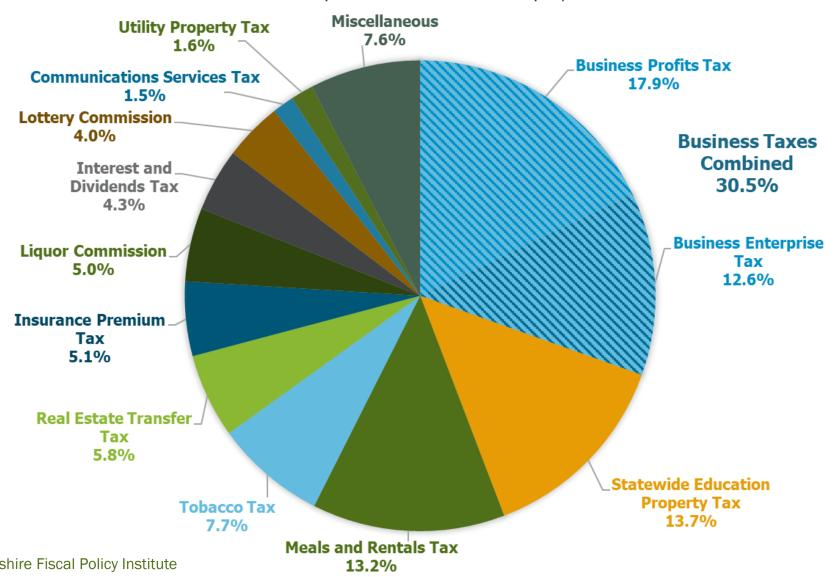
Source: Chapter 345, Laws of 2019



General and Education Trust Fund Revenue

SFY 2019 State-Generated Revenue

Source: NH Comprehensive Annual Financial Report, SFY 2019



Business Profits Tax Incidence



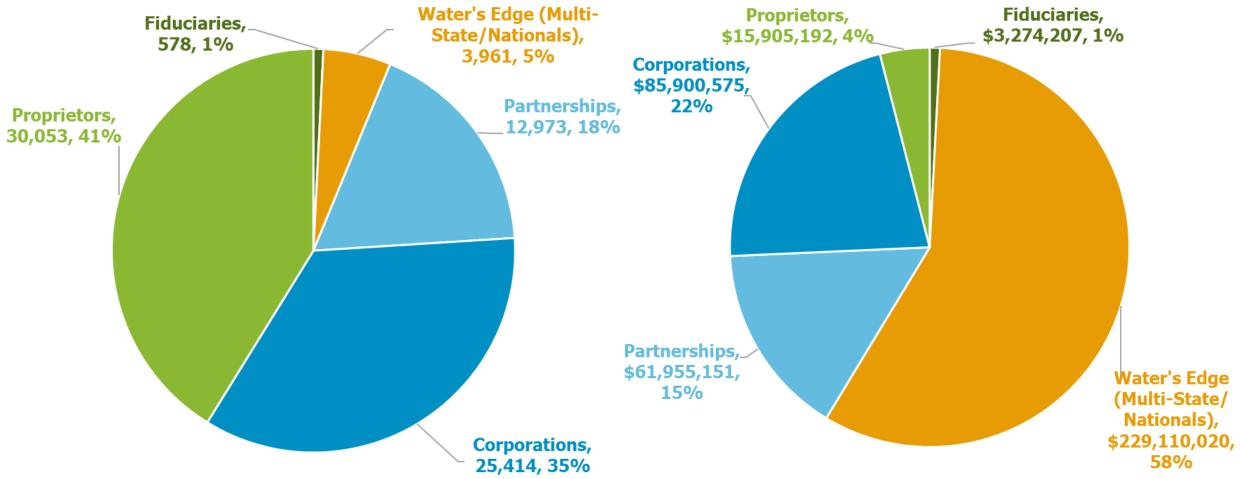
Draft Data, Tax Year 2017

Source: NH Department of Revenue Administration, 2019 Annual Report

Business Profits Tax Filers by Liability

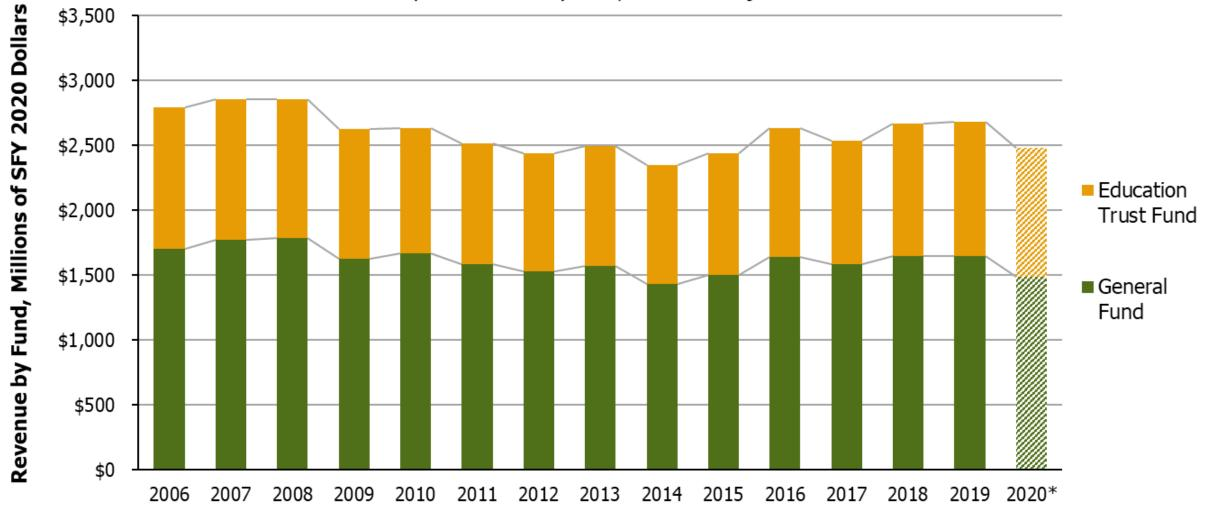
Draft Data, Tax Year 2017

Source: NH Department of Revenue Administration, 2019 Annual Report



General and Education Trust Fund Revenue

New Hampshire Funds by Year, Inflation-Adjusted Dollars



State Fiscal Year

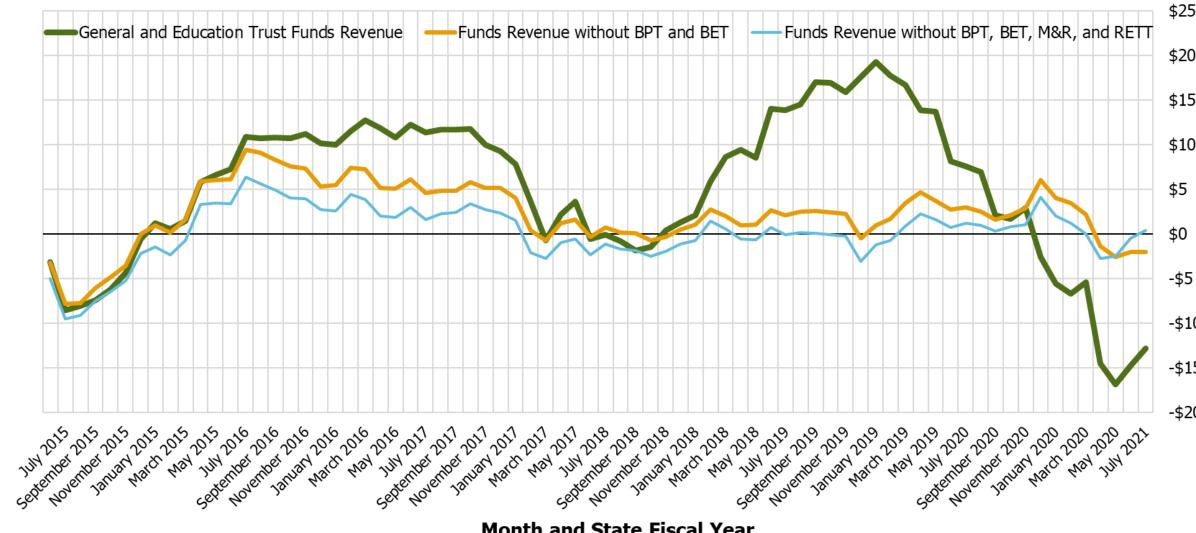
*Note: Unaudited Preliminary Accrual for SFY 2020; final audit to be completed December 2020.

Sources: NH Comprehensive Annual Financial Reports, SFYs 2014-2019; NH Department of Administrative Services SFY 2020 Preliminary Accrual;

U.S. Bureau of Labor Statistics Consumer Price Index-Urban, Northeast

Differences in General and Education Trust Funds Monthly Cash Receipts

Twelve-Month Rolling Averages of Monthly Cash Receipts to the General and Education Trust Funds Relative to Prior Year from All Sources; Less Business Taxes; and Less Business, Meals and Rentals, and Real Estate Transfer Taxes



Month and State Fiscal Year

Sources: NH Department of Administrative Services Monthly Revenue Focus Reports Note: Medicaid Enhancement Tax excluded from historical data.

Difference

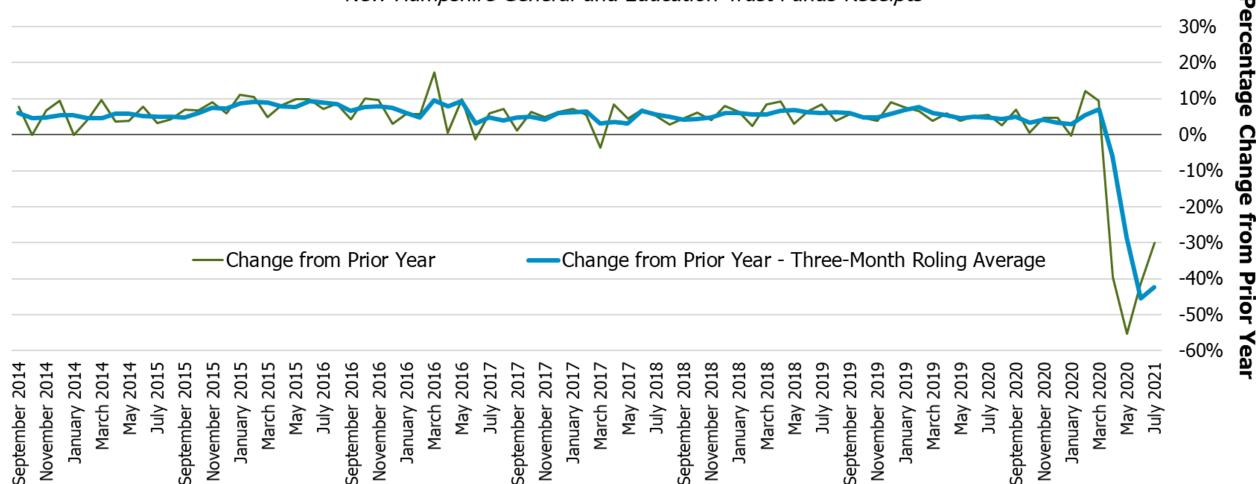
Year, Rolling Average,

Millions

Percentage Change

Meals and Rentals Tax Revenue Changes

Change in Cash Receipts from Same Month of Prior Year, New Hampshire General and Education Trust Funds Receipts



Month and State Fiscal Year

Sources: NH Department of Administrative Services Monthly Revenue Focus Reports

Percentage Differences in Business Taxes Monthly Cash Receipts

Averages of Monthly Cash Receipts to the General and Education Trust Funds Relative to Prior Year from the Business Profits and Business Enterprise Taxes



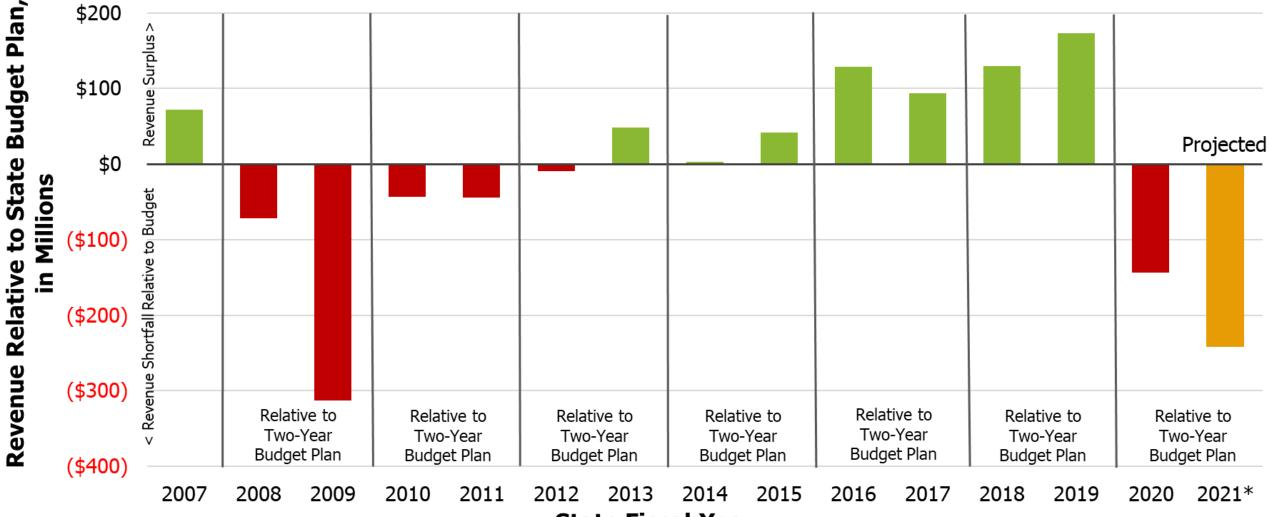
Month and State Fiscal Year

Sources: New Hampshire Department of Administrative Services Monthly Revenue Focus Reports

Difference from Prior

General and Education Trust Funds Revenue Relative to Budget

Preliminary Accrual and Projection by State Fiscal Year, for New Hampshire



State Fiscal Year

*Note: Projection for State Fiscal Year 2021.

Sources: Estimates provided by the Governor's Office, July 24, 2020; NH Dept. of Administrative Services, Preliminary Accruals, SFYs 2007-2020.

New Hampshire State Budget Shortfalls and Assets

Selected Deficits, Most Recent Projection, and Rainy Day Fund Balance for the General and Education Trust Funds, by State Fiscal Year



Asset or Change from State Budget Plan

Notes: *Rainy Day Fund refers to the Revenue Stabilization Reserve Account.

Sources: Estimates provided by the Governor's Office, July 24, 2020; NH Comprehensive Annual Financial Report, SFY 2019; NH Dept. of Administrative Services, Preliminary Accrual SFY 2020.

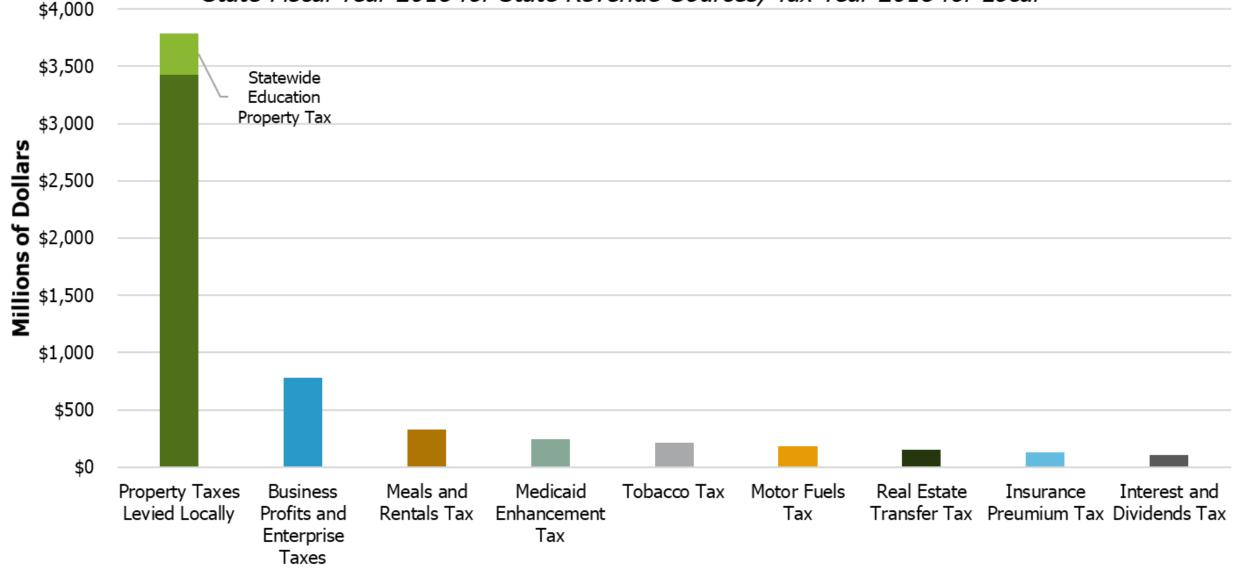
Future Federal Assistance?

Form of Assistance Key

- Current federal assistance largely cannot be used to offset State or local revenue losses; most flexible portion to existing Coronavirus Aid, Relief, and Economic Security (CARES) Act Coronavirus Relief Funds (\$1.25 billion for New Hampshire) must be spent by December 30, 2020
- More flexibility for existing CARES Act Coronavirus Relief Funds?
- Increase in Medicaid federal match funding large enough to offset previously-budgeted costs?
- Aid for education that can be used to offset existing costs?
- Direct, unrestricted aid to states?
- Timing, with budget shortfall growing over time?
- Local government assistance?

Largest State and Local Tax Revenue Sources in New Hampshire

State Fiscal Year 2018 for State Revenue Sources, Tax Year 2018 for Local



Tax Revenue Source

17

Additional NHFPI Resources

- Building the Budget: http://nhfpi.org/research/state-budget/building-budget-process-recent-funding-trends.html
- Revenue in Review: http://nhfpi.org/research/state-tax/revenue-review-new-new-hampshire-tax-system-major-revenue-sources.html
- Issue Brief: The State Budget for Fiscal Years 2020 and 2021: http://nhfpi.org/research/state-budget/the-state-budget-for-fiscal-years-2020-and-2021.html
- NHFPI NH State Budget page: http://nhfpi.org/resources/nh-state-budget
- COVID-19 Resource Page: Impacts and Challenges in New Hampshire: http://nhfpi.org/research/state-economy/covid-19-resource-page-impacts-and-challenges-in-new-hampshire.html
- NHFPI Common Cents blog: http://nhfpi.org/commoncents



New Hampshire Fiscal Policy Institute

Address: 64 North Main Street

2nd Floor

Concord, NH 03301

Phone: 603-856-8337

Website: <u>www.nhfpi.org</u>

Email: <u>info@nhfpi.org</u>

Twitter: @NHFPI

Facebook: NewHampshireFiscalPolicyInstitute